Oregon TECH QUICK FACTS





RESIDENT NON-RESIDENT WUE

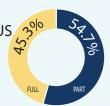
\$10,718 \$29,870 \$15,104 \$18,087 \$29,044 Undergraduate Graduate

STUDENT ENROLLMENT

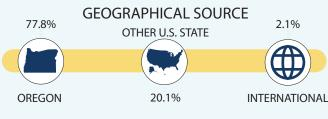




ENROLLMENT STATUS % of Students Full Time vs Part Time





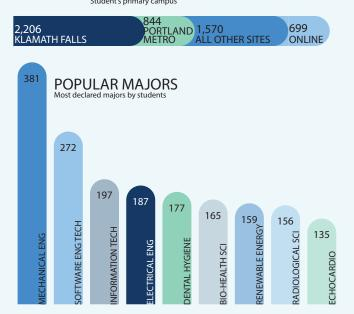


#2 #4 #32

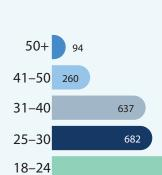
PUBLIC COLLEGES COLLEGES FOR VETERANS ENGINEERING PRORAMS

US News & World Report

ENROLLMENT BY CAMPUS



DEGREES CONFERRED from July 2018- June 2019



≤17

ETHNICITY

AFRICAN AMERICAN 9	11.7%
ASIAN 358	6.7%
HISPANIC 613	11.5%
INTERNATIONAL 111	2.1%
MULTI-ETHNIC 257	4.8%
NATIVE AMERICAN 62	1.2%
PACIFIC ISLANDER 25	0.5%
WHITE 3,587	67.4%
UNKNOWN 215	4.0%
	2330
1316	

STUDENT DEMOGRAPHICS
By Age Group - Average Age: 23 yrs.

STUDENT FACULTY RATIO SOPHOMORE 480 15:1 SENIOR STUDENT POPULATION

By type (Degree Seeking Students Only)

GRAD



75.8%

GRADUATION RATE 6 year cohort



2013

46.2%